







## Introduction

Chattanooga is the world's largest manufacturer of rehabilitation equipment for treating musculoskeletal, neurological and soft tissue disorders. For over six decades, Chattanooga has set a benchmark for leadership, reliability and excellence. Our products contribute to better treatment outcomes in hospitals, clinics and home settings worldwide. We lead the physiotherapy industry by example and, through continuous innovation, provide real world solutions for clinicians and their patients.

As the world's leading brand in rehabilitation, Chattanooga is sold in over 80 countries worldwide. Chattanooga is directly represented in our key markets but also has long lasting relationships with dedicated distributors in the USA, Canada, Latin America, EMEA and Asia Pacific. Our Chattanooga distributors and customers are supported for order placement, training, product delivery and after sales service by a dedicated team of highly skilled DJO employees based all over the world.

Chattanooga is a brand of DJO Global Inc. DJO Global provides solutions for musculoskeletal health, vascular health and pain management. Our products help prevent injuries or rehabilitate after surgery, injury or from degenerative disease, enabling patients to regain or maintain their natural motion.



















## Contents



## Treatment Tables

# **Galaxy Tables**



Your table is the core of your practice, and with Chattanooga, you have a trusted partner. Every detail of the Galaxy Table range has been designed, engineered and crafted to elegant, exacting standards, delivering a refined experience that maximizes patient comfort while optimizing practitioner access and ease of operation.

Galaxy Tables provide a strong, reliable, stylish and comfortable addition to your clinic. Their slim compact design allows easy access to patients and the scissor lifting frame ensures Galaxy's minimal footprint even when raising patients. Powerful Hallotronic® actuators deliver the strength to lift the heaviest of patients, while the optional hydraulic actuation system gives the choice of complete wireless freedom.

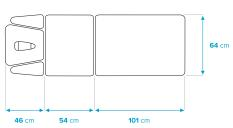
# Galaxy 5 Section High-Low

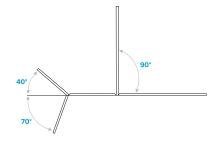


### **Product features:**

- Fold-down armrests in head section
- Adjustable head section from +40 to -70 with gas spring
- Easy access foot switch, accessible from any position around the table 360°, for simple height adjustment
- Face hole on head section with removable face hole cover
- Adjustable leg section from o to 90 with gas spring
- Two-layer padding with non-flammable, bio-compatible and scratch resistant upholstery in many colours
- Powder coated, extremely stable scissor steel frame
- 2 side brackets for fixation of stabilization belts and elastic bands
- Traction support sleeves
- Personal Authorization System with 2 safety magnetic keys
- Hallotronic® System electric high/low height adjustment from 52 to 102 cm
- Non-slip rubber feet with 1 cm height adjustment allowing leveling of the table
- 2 types of frame:
  - 2 small wheels and 2 legs
  - 4 directional castors with central brake and 4 legs

### **Table Articulations/Dimensions**





### Ordering Information

Part Number Description

Galaxy 5 Section High-Low Treatment Table		
Galaxy 5 Section Electrical, All-round Switch, Castors		
Galaxy 5 Section Electrical, All-round Switch		
Galaxy 5 Section Hydraulic, Castors		
Galaxy 5 Section Hydraulic		

Technical Specifications		
Electrical		
Mains Power:	100 -240 Volt 50/60 Hz	
Standby Consumption:	max. 1 A	
Weight:	Standard 92 kg/4 Castors 104 kg	
Shipping Weight:	Table Weight + 50 kg	
Shipping Dimensions*:	220 cm x 85 cm x 77 cm	
Lifting Capacity:	200 kg	
Height Adjustment:	52 - 102 CM	
Electrical safety class:	Class II, Type B	
Hydraulic Pump		
Weight:	Standard 93 kg/4 Castors 102 kg	
Shipping Weight:	Table Weight + 50 kg	
Shipping Dimensions*:	220 cm x 85 cm x 77 cm	
Lifting Capacity:	200 kg	
Height Adjustment:	51 - 96 cm	

Upholstery Color Options		
Ecru-Crème	Beige	Blue
(x = 00)	(x = 01)	(x = 02)
Navy Blue	Terra Cotta	Chocolate
(x = 03)	(x = 04)	(x = o5)
Gray	Graphite Gray	Black
(x = 06)	(x = 07)	(x = 08)

NOTICE: Color charts are produced within the limitations of lithographic color printing and are intended as a general guide only.

For ordering purposes, please use model number, hyphen, upholstery color number as indicated in the chart above.

_		- 1 1
Dart	Number	Description
rait	HUIIIDCI	DC3CIIDCIOII

Galaxy 4 Section High-Low Treatment Table		
3143-x	Galaxy 4 Section Head-Rest, Electrical, All-round Switch, Castors	
3142-x	Galaxy 4 Section Head-Rest, Electrical, All-round Switch	
3141-x	Galaxy 4 Section Head-Rest, Hydraulic, Castors	
3140-x	Galaxy 4 Section Head-Rest, Hydraulic	

Technical Specification	
Electrical	
Mains Power:	100 -240 Volt 50/60 Hz
Standby Consumption:	max. 1 A
Weight:	Standard 86 kg/4 Castors 98 kg
Shipping Weight:	Table Weight + 50 kg
Shipping Dimensions*:	220 cm x 85 cm x 77 cm
Lifting Capacity:	200 kg
Height Adjustment:	52 - 102 cm
Electrical safety class:	Class II, Type B
Hydraulic Pump	
Weight:	Standard 87 kg/4 Castors 96 kg
Shipping Weight:	Table Weight + 50 kg
Shipping Dimensions*:	220 cm x 85 cm x 77 cm
Lifting Capacity:	200 kg
Height Adjustment:	51 - 96 cm

### **Upholstery Color Options** Ecru-Crème Blue Beige (X = OO)(X = O1)(X = O2)Navy Blue Terra Cotta (x = 03)(X = O4)(x = 05)Graphite Gray Gray Black (x = 07)

NOTICE: Color charts are produced within the limitations of lithographic color printing and are intended as a general

For ordering purposes, please use model number, hyphen, upholstery color number as indicated in the chart above.

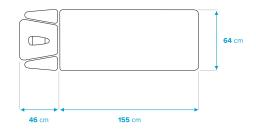
# Galaxy 4 Section High-Low

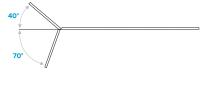


### **Product features:**

- Fold-down armrests in head section
- Adjustable head section from +40 to -70 with gas spring
- Easy access foot switch, accessible from any position around the table 360°, for simple height adjustment
- Face hole on head section with removable face hole cover
- Two-layer padding with non-flammable, bio-compatible and scratchproof upholstery in many colours
- Powder coated, stable scissor steel frame
- 2 side brackets for fixation of stabilization belts and elastic bands
- Traction support sleeves
- Personal Authorization System with 2 safety magnetic keys
- Hallotronic\* System electric high/low height adjustment from 52 to 102 cm with capacity up to 200 kg
- Non-slip rubber feet with 1 cm height adjustment allowing levelling of the table
- 2 types of frame:
  - 2 small wheels and 2 legs
- 4 directional castors with central brake and 4 legs

### **Table Articulations/Dimensions**





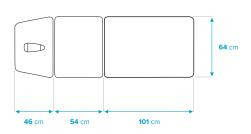
# Galaxy 3 Section High-Low

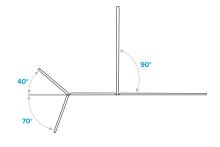


### **Product features:**

- Adjustable head section from +40 to -70 with gas spring
- Easy access foot switch, accessible from any position around the table 360°, for simple height adjustment
- Face hole on head section with removable face hole cover
- Adjustable leg section from o to 90 with gas spring
- Two-layer padding with non-flammable, bio-compatible and scratch resistant upholstery in many colours
- Powder coated, extremely stable scissor steel frame
- 2 side brackets for fixation of stabilization belts and elastic bands
- Traction support sleeves
- Personal Authorization System with 2 safety magnetic keys
- Hallotronic® System electric high/low height adjustment from 52 to 102 cm
- Non-slip rubber feet with 1 cm height adjustment allowing leveling of the table
- 2 types of frame:
  - 2 small wheels and 2 legs
  - 4 directional castors with central brake and 4 legs

### **Table Articulations/Dimensions**





### Ordering Information

Part Number Description

Galaxy 3 Section High-Low Treatment Table		

Technical Specification	ns
Electrical	
Mains Power:	100 -240 Volt 50/60 Hz
Standby Consumption:	max. 1 A
Weight:	Standard 87 kg/4 Castors 99 kg
Shipping Weight:	Table Weight + 50 kg
Shipping Dimensions*:	220 cm x 85 cm x 77 cm
Lifting Capacity:	200 kg
Height Adjustment:	52 - 102 cm
Electrical safety class:	Class II, Type B
Hydraulic Pump	
Weight:	Standard 88 kg/4 Castors 97 kg
Shipping Weight:	Table Weight + 50 kg
Shipping Dimensions*:	220 cm x 85 cm x 77 cm
Lifting Capacity:	200 kg
Height Adjustment:	51 - 96 cm

Upholstery Color Options		
Ecru-Crème (x = 00)	Beige (x = 01)	Blue (x = 02)
Navy Blue	Terra Cotta	Chocolate
(x = o3)	(x = 04)	(x = o5)
Gray	Graphite Gray	Black
(x = 06)	(x = 07)	(x = 08)

NOTICE: Color charts are produced within the limitations of lithographic color printing and are intended as a general guide only.

For ordering purposes, please use model number, hyphen, upholstery color number as indicated in the chart above.

Dart I	Number	Descrii	ntınn

Galaxy 2 Section High-Low Treatment Table		
3123-x	Galaxy 2 Section Head-Rest, Electrical, All-round Switch, Castors	
3122-x	Galaxy 2 Section Head-Rest, Electrical, All-round Switch	
3121-x	Galaxy 2 Section Head-Rest, Hydraulic, Casters	
3120-x	Galaxy 2 Section Head-Rest, Hydraulic	

Technical Specifications		
Electrical		
Mains Power:	100 -240 Volt 50/60 Hz	
Standby Consumption:	max. 1 A	
Weight:	Standard 81 kg/4 Castors 93 kg	
Shipping Weight:	Table Weight + 50 kg	
Shipping Dimensions*:	220 cm x 85 cm x 77 cm	
Lifting Capacity:	200 kg	
Height Adjustment:	52 - 102 CM	
Electrical safety class:	Class II, Type B	
Hydraulic Pump		
Weight:	Standard 82 kg/4 Castors 91 kg	
Shipping Weight:	Table Weight + 50 kg	
Shipping Dimensions*:	220 cm x 85 cm x 77 cm	
Lifting Capacity:	200 kg	
Height Adjustment:	51 - 96 cm	

### **Upholstery Color Options** Ecru-Crème Blue Beige (X = OO)(X = O1)(X = O2)Terra Cotta Navy Blue (x = 05)(x = 03)(x = 04)Black Gray **Graphite Gray** (x = 07)

NOTICE: Color charts are produced within the limitations of lithographic color printing and are intended as a general guide only

For ordering purposes, please use model number, hyphen, upholstery color number as indicated in the chart above.

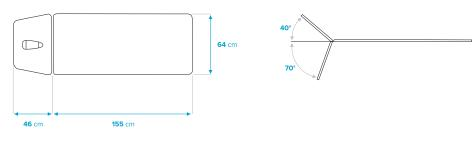
# Galaxy 2 Section High-Low Head



### **Product features:**

- Adjustable head section from +40 to -70 with gas spring
- Face hole on head section with removable face hole cover
- Easy access foot switch, accessible from any position around the table 360°, for simple height adjustment
- Two-layer padding with non-flammable, bio-compatible and scratch resistant upholstery in many colours
- Powder coated, stable scissor steel frame
- 2 side brackets for fixation of stabilization belts and elastic bands
- Traction support sleeves
- Personal Authorization System with 2 safety magnetic keys
- Hallotronic\* System electric high/low height adjustment from 52 to 102 cm with capacity up to 200 kg
- Non-slip rubber feet with 1 cm height adjustment allowing leveling of the table
- 2 types of frame:
- 2 small wheels and 2 legs
- 4 directional castors with central brake and 4 legs

### **Table Articulations/Dimensions**



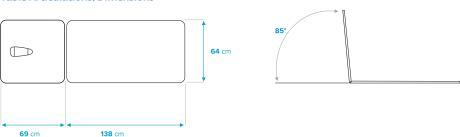
# Galaxy 2 Section High-Low Back



### **Product features:**

- 2 section massage and treatment table
- Adjustable back section from 0 to +85 with gas spring
- Face hole on head section with removable face hole cover
- Easy access foot switch, accessible from any position around the table 360°, for simple height adjustment
- Two-layer padding with non-flammable, bio-compatible and scratch resistant upholstery in many colours
- Powder coated, stable scissor steel frame
- 2 side brackets for fixation of stabilization belts and elastic bands
- Traction support sleeves
- Personal Authorization System with 2 safety magnetic keys
- Hallotronic® System electric high/low height adjustment from 52 to 102 cm with capacity up
- Non-slip rubber feet with 1 cm height adjustment allowing levelling of the table
- 2 types of frame:
  - 2 small wheels and 2 legs
- 4 directional castors with central brake and 4 legs

### **Table Articulations/Dimensions**



### Ordering Information

Part Number Description	ption
-------------------------	-------

Galaxy 2 Section High-Low Back Treatment Table		
3127-x	Galaxy 2 Section Back-Rest, Electrical, All-round Switch, Castors	
3126-x	Galaxy 2 Section Back-Rest, Electrical, All-round Switch	
3125-x	Galaxy 2 Section Back-Rest, Hydraulic, Castors	
3124-x	Galaxy 2 Section Back-Rest, Hydraulic	

### **Technical Specifications** Electrical Mains Power: 100 -240 Volt 50/60 Hz Standby Consumption: max. 1 A Standard 93 kg/ 4 Castors 105 kg Weight: Shipping Weight: Table Weight + 50 kg Shipping Dimensions\*: 220 cm x 85 cm x 77 cm Lifting Capacity: 200 kg Height Adjustment: 52 - 102 CM Electrical safety class: Class II, Type B **Hydraulic Pump** Weight: Standard 94 kg/ 4 Castors 103 kg Shipping Weight: Table Weight + 50 kg Shipping Dimensions\*: 220 cm x 85 cm x 77 cm Lifting Capacity: 200 fkg



51 - 96 cm

Height Adjustment:

NOTICE: Color charts are produced within the limitations of lithographic color printing and are intended as a general

For ordering purposes, please use model number, hyphen, upholstery color number as indicated in the chart above.

## Montane Tables



The Montane line is a strong, sturdy, reliable and high quality table that will support your patients and practice for years. With an extensive line of tables available in a range of color options, Chattanooga once again offers the practitioner a broad range of real table solutions.

### **Robust Mechanical Integrity**

- Steel frame provides stability during treatment and also during patient transition to and from the table
- · Boomerang mechanism provides a smooth vertical lift
- Gas springs assist table adjustment and prevent sudden movements

### **Quality Design**

- Traditional table designed for stability and patient comfort
- A powerful motor provides fast height adjustment
- Easy access foot switch is accessible from any position around the table, making height adjustment easy and convenient
- One movement engages the wheels to move the table or to stabilize it for treatment

### Upholstery

Available in 9 fashion colors to complement a variety of settings from contemporary designer trends to classic clinical settings

### **Easy Table Movement**

Most Montane tables are available with a choice of 4 casters or 2 wheel versions for easy table movement around the clinic. On the optional 4 caster version, one movement engages the wheels to move the table or to stabilize it for treatment.

### 2 Wheel System



### 4 Caster System



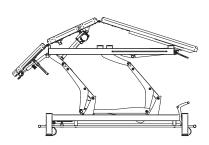


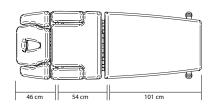


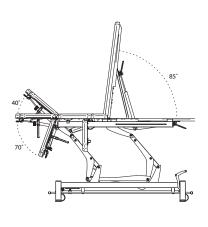
- 7 section treatment table includes fold down segments in head and chest section
- Electric high/low height adjustment from 49 to 101 cm for easy and safe patient transfer and adjustment to the ideal working height for treatment
- Easy access foot switch, accessible from any position around the table 360°, for simple height adjustment
- Features smooth vertical lift with a capacity up to 150 kg
- Available in 4 casters or 2 wheel versions
- Motorized adjustable middle section with postural drainage model (optional equipment)
- Adjustable head support positive/negative inclinations
- Face hole on head section with removable cushion
- Side brackets for stabilizing belts are standard equipment



### **Table Articulations**







### Ordering Information

Part Number	Description
-------------	-------------

Montane Andes	
3570	Andes 7 Section 120 V – 2 Wheels / 2 Legs
3571	Andes 7 Section 120 V – 4 Wheels
3572	Andes 7 Section 120 V with Postural Drainage – 2 Wheels / 2 Legs
3573	Andes 7 Section 120 V with Postural Drainage – 4 Wheels
3575	Andes 7 Section 230 V – 2 Wheels / 2 Legs
3576	Andes 7 Section 230 V – 4 Wheels
3577	Andes 7 Section 230 V with Postural Drainage – 2 Wheels / 2 Legs
3578	Andes 7 Section 230 V with Postural Drainage – 4 Wheels

Technical Specifications		
Mains Power:	230 V / 50 Hz, 120 V / 60 Hz	
Standby Consumption:	3.5 W	
Input:	230 V / 1.0 A / 50 Hz, 120 V / 1.9 A / 60 Hz	
Weight:	110 kg (242 lbs) plus 30 kg pallet when shipping	
Dimensions*:	201 x 69 x 49 - 101 cm	
Shipping Dimensions*:	219 x 84 x 75 cm	
Lifting Capacity:	150 kg (330 lbs)	
Electrical Safety Class:	Class II, Type B	
Safety Tests:	Meets Directive 93 / 42 / EEC, Certified to CAN/CSA Standard C22.2 No. 601.1-M90x/A2	
* Dimensions are listed as L x W x H		

Upholstery Color Options		
Ecru-Crème (x = 00)	Beige (x = 01)	Blue (x = 02)
Navy Blue (x = o <sub>3</sub> )	Terra Cotta (x = 04)	Chocolate (x = o5)
Gray (x = 06)	Graphite Gray (x = 07)	Black (x = 08)

NOTICE: Color charts are produced within the limitations of lithographic color printing and are intended as a general

For ordering purposes, please use model number, hyphen, upholstery color number as indicated in the chart above. Example: Montane Andes 7 Postural Drainage in Chocolate - 3578-05

#### Description Part Number

Montane Alps	
3550	Alps 5 Section 120 V – 2 Wheels / 2 Legs
3551	Alps 5 Section 120 V – 4 Wheels
3552	Alps 5 Section 120 V with Postural Drainage – 2 Wheels / 2 Legs
3553	Alps 5 Section 120 V with Postural Drainage – 4 Wheels
3555	Alps 5 Section 230 V – 2 Wheels / 2 Legs
3556	Alps 5 Section 230 V – 4 Wheels
3557	Alps 5 Section 230 V with Postural Drainage – 2 Wheels / 2 Legs
3558	Alps 5 Section 230 V with Postural Drainage – 4 Wheels

Technical Specification	
Mains Power:	230 V / 50 Hz, 120 V / 60 Hz
Standby Consumption:	3.5 W
Input:	230 V / 1.0 A / 50 Hz, 120 V / 1.9 A / 60 Hz
Weight:	110 kg (242 lbs) plus 30 kg pallet when shipping
Dimensions*:	201 x 69 x 49 - 101 cm
Shipping Dimensions*:	219 x 84 x 75 cm
Lifting Capacity:	150 kg (330 lbs)
Electrical Safety Class:	Class II, Type B
Safety Tests:	Meets Directive 93 / 42 / EEC, Certified to CAN/CSA Standard C22.2 No. 601.1-M90x/A2
* Dimensions are listed as L x W x H	

Upholstery Color Options		
Ecru-Crème (x = 00)	Beige (x = 01)	Blue (x = O2)
Navy Blue (x = o <sub>3</sub> )	Terra Cotta (x = 04)	Chocolate (x = 05)
Gray (x = 06)	Graphite Gray (x = 07)	Black (x = 08)

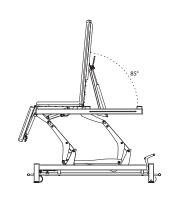
NOTICE: Color charts are produced within the limitations of lithographic color printing and are intended as a general

For ordering purposes, please use model number, hyphen, upholstery color number as indicated in the chart above. Example: Montane Andes 7 Postural Drainage in Chocolate - 3578-05

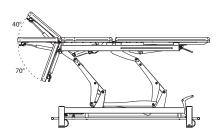


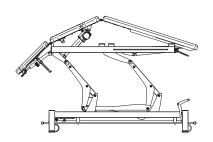
### Features

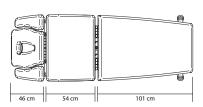
- 5 section treatment table includes fold down segments in head section
- Electric high/low height adjustment from 49 to 101 cm for easy and safe patient transfer and adjustment to the ideal working height for treatment
- Easy access foot switch, accessible from any position around the table 360  $^{\circ}\text{,}$  for simple height
- Features smooth vertical lift with a capacity up to 150 kg
- Available in 4 casters or 2 wheel versions
- · Motorized adjustable middle section with postural drainage model (optional equipment)
- Adjustable head support positive/negative inclinations
- Face hole on head section with removable cushion
- Side brackets for stabilizing belts are standard
- Gas springs assist in the adjustment of head and foot sections



### **Table Articulations**







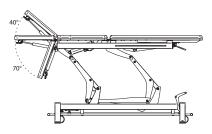


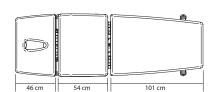


### **Features**

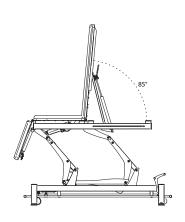
- 3 section treatment table
- Electric high/low height adjustment from 49 to 101 cm for easy and safe patient transfer and adjustment to the ideal working height for treatment
- Easy access foot switch, accessible from any position around the table 360°, for simple height adjustment
- Features smooth vertical lift with a capacity up to 150 kg
- Available in 4 casters or 2 wheel versions
- Motorized adjustable middle section with postural drainage model (optional equipment)
- Adjustable head support positive/negative inclinations
- Face hole on head section with removable
- Side brackets for stabilizing belts are standard equipment
- Gas Springs assist in the adjustment of head and foot sections











### Ordering Information

Part Number	Description

Montane Atlas	
3530	Atlas 3 Section 120 V – 2 Wheels / 2 Legs
3531	Atlas 3 Section 120 V – 4 Wheels
3532	Atlas 3 Section 120 V with Postural Drainage – 2 Wheels / 2 Legs
3533	Atlas 3 Section 120 V with Postural Drainage – 4 Wheels
3535	Atlas 3 Section 230 V – 2 Wheels / 2 Legs
3536	Atlas 3 Section 230 V - 4 Wheels
3537	Atlas 3 Section 230 V with Postural Drainage – 2 Wheels / 2 Legs
3538	Atlas 3 Section 230 V with Postural Drainage – 4 Wheels

Technical Specifications	
Mains Power:	230 V / 50 Hz, 120 V / 60 Hz
Standby Consumption:	3.5 W
Input:	230 V / 1.0 A / 50 Hz, 120 V / 1.9 A / 60 Hz
Weight:	110 kg (242 lbs) plus 30 kg pallet when shipping
Dimensions*:	201 X 69 X 49 - 101 CM
Shipping Dimensions*:	219 x 84 x 75 cm
Lifting Capacity:	150 kg (330 lbs)
Electrical Safety Class:	Class II, Type B
Safety Tests:	Meets Directive 93 / 42 / EEC, Certified to CAN/CSA Standard C22.2 No. 601.1-Mgox/A2
* Dimensions are listed as L x W x H	

Upholstery Color Options		
Ecru-Crème (x = 00)	Beige (x = 01)	Blue (x = O2)
Navy Blue (x = o <sub>3</sub> )	Terra Cotta (x = 04)	Chocolate (x = 05)
Gray (x = 06)	Graphite Gray (x = 07)	Black (x = 08)

NOTICE: Color charts are produced within the limitations of lithographic color printing and are intended as a general

For ordering purposes, please use model number, hyphen, upholstery color number as indicated in the chart above. Example: Montane Andes 7 Postural Drainage in Chocolate - 3578-05

Part Number Description

Montane Tatras - 46cm Head Section		
3520	Tatras 2 Section 120 V - 2 Wheels / 2 Legs	
3521	Tatras 2 Section 120 V – 4 Wheels	
3522	Tatras 2 Section 230 V – 2 Wheels / 2 Legs	
3523	Tatras 2 Section 230 V - 4 Wheels	

### Montane Tatras Gerlach - 69cm Head Section

Montane Tatras Gerlach 2 Section 230 V - 4 Wheels

Technical Specification	
Mains Power:	230 V / 50 Hz, 120 V / 60 Hz
Standby Consumption:	3.5 W
Input:	230 V / 1.0 A / 50 Hz, 120 V / 1.9 A / 60 Hz
Weight:	110 kg (242 lbs) plus 30 kg pallet when shipping
Dimensions*:	198 x 69 x 49 - 101 cm
Shipping Dimensions*:	219 x 84 x 75 cm
Lifting Capacity:	150 kg (330 lbs)
Electrical Safety Class:	Class II, Type B
Safety Tests:	Meets Directive 93 / 42 / EEC, Certified to CAN/CSA Standard C22.2 No. 601.1-Mgox/A2
* Dimensions are listed as L	x W x H

Upholstery Color Options		
Ecru-Crème (x = 00)	Beige (x = O1)	Blue (x = O2)
Navy Blue (x = o <sub>3</sub> )	Terra Cotta (x = 04)	Chocolate (x = 05)
Gray (x = 06)	Graphite Gray (x = 07)	Black (x = 08)

NOTICE: Color charts are produced within the limitations of lithographic color printing and are intended as a general guide only.

For ordering purposes, please use model number, hyphen, upholstery color number as indicated in the chart above. Example: Montane Andes 7 Postural Drainage in Chocolate - 3578-05

# Montane Tatras/Tatras Gerlach 2 Section Table



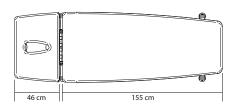


### **Features**

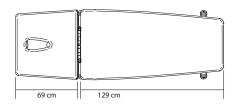
- This table is available in 2 configurations A 46cm head section and a 69cm head section option to satisfy different clinical needs
- Electric high/low height adjustment from 49 to 101 cm for easy and safe patient transfer and adjustment to the ideal working height for treatment
- Easy access foot switch, accessible from any position around the table 360°, for simple height
- Features smooth vertical lift with a capacity up to 150 kg
- Adjustable head support positive/negative inclinations
- Face hole on head section with removable cushion
- Side brackets for stabilizing belts are standard equipment

### **Table Articulations**

### Montane Tatras



### Montane Tatras Gerlach



## Montane Dolomites 2 Section Examination Table

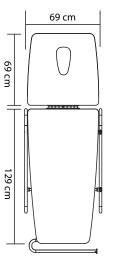




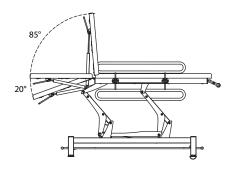
### **Features**

- 2 section treatment table
- Includes side rails for patient safety
- Electric high/low height adjustment from 49 to 101 cm for easy and safe patient transfer and adjustment to the ideal working height for
- Easy access foot switch, accessible from any position around the table 360  $^{\circ}$  , for simple height adjustment
- Features smooth vertical lift with a capacity up to 150 kg
- Includes simple to use paper roll holder
- Available in 4 casters or 2 wheel versions
- Adjustable head support positive/negative inclinations
- Face hole on head section with removable cushion
- Side brackets for stabilizing belts are standard equipment
- Gas springs assist in the adjustment of head section





### **Table Articulations**



### Ordering Information

Part Number Description

Montane Dolomites		
3590	Dolomites 2 Section 120 V Examination Table with Side Railings and Paper Roll Holder – 2 Wheels / 2 Legs	
3591	Dolomites 2 Section 120 V Examination Table with Side Railings and Paper Roll Holder – 4 Wheels	
3592	Dolomites 2 Section 230 V Examination Table with Side Railings and Paper Roll Holder – 2 Wheels / 2 Legs	
3593	Dolomites 2 Section 230 V Examination Table with Side Railings and Paper Roll Holder – 4 Wheels	

Technical Specifications	;	
Mains Power:	230 V / 50 Hz, 120 V / 60 Hz	
Standby Consumption:	3.5 W	
Input:	230 V / 1.0 A / 50 Hz, 120 V / 1.9 A / 60 Hz	
Weight:	110 kg (242 lbs) plus 30 kg pallet when shipping	
Dimensions*:	201 x 69 x 49 - 101 cm	
Shipping Dimensions*:	219 x 84 x 75 cm	
Lifting Capacity:	150 kg (330 lbs)	
Electrical Safety Class:	Class II, Type B	
Safety Tests:	Meets Directive 93 / 42 / EEC, Certified to CAN/CSA Standard C22.2 No. 601.1-Mgox/A2	
* Dimensions are listed as L x W x H		

Upholstery Color Options		
Ecru-Crème (x = 00)	Beige (x = 01)	Blue (x = O2)
Navy Blue (x = o <sub>3</sub> )	Terra Cotta (x = 04)	Chocolate (x = 05)
Gray (x = 06)	Graphite Gray (x = 07)	Black (x = 08)

NOTICE: Color charts are produced within the limitations of lithographic color printing and are intended as a general

For ordering purposes, please use model number, hyphen, upholstery color number as indicated in the chart above. Example: Montane Andes 7 Postural Drainage in Chocolate - 3578-05

Part Number Description

Montane Bobath	
3580	Taurus Bobath 120 V – 1 Section – 4 Wheels
3581	Taurus Bobath 120 V – 2 Section – 4 Wheels
3582	Taurus Bobath 230 V – 1 Section – 4 Wheels
3583	Taurus Bobath 230 V – 2 Section – 4 Wheels

Technical Specification		
Mains Power:	230 V / 50 Hz, 120 V / 60 Hz	
Standby Consumption:	3.5 W	
Input:	230 V / 1.0 A / 50 Hz, 120 V / 1.9 A / 60 Hz	
Weight:	145 kg (310lbs) plus 50 kg (110 lbs) pallet for shipping	
Dimensions*:	201 X 120 X 49 - 101 cm	
Shipping Dimensions*:	219 X 134 X 75 CM	
Lifting Capacity:	150 kg (330 lbs)	
Electrical Safety Class:	Class II, Type B	
Safety Tests:	Meets Directive 93 / 42 / EEC, Certified to CAN/CSA Standard C22.2 No. 601.1-M90x/A2	
* Dimensions are listed as L x W x H		

Upholstery Color Options		
Ecru-Crème (x = 00)	Beige (x = O1)	Blue (x = 02)
Navy Blue (x = o <sub>3</sub> )	Terra Cotta (x = 04)	Chocolate (x = o5)
Gray (x = 06)	Graphite Gray (x = 07)	Black (x = 08)

NOTICE: Color charts are produced within the limitations of lithographic color printing and are intended as a general

For ordering purposes, please use model number, hyphen, upholstery color number as indicated in the chart above. Example: Montane Andes 7 Postural Drainage in Chocolate - 3578-05

## Montane Taurus Bobath Tables

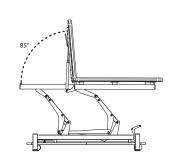


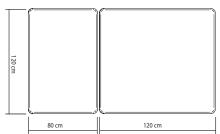


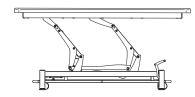
#### **Features**


- 1 and 2 section Bobath treatment table
- Extra wide patient surface and undercarriage
- Electric high/low height adjustment from 49 to 101 cm for easy and safe patient transfer and adjustment to the ideal working height for treatment
- Easy access foot switch, accessible from any position around the table 360°, for simple height adjustment
- Features smooth vertical lift with a capacity up to 150 kg
- Available in 4 casters or 2 wheel versions
- 2 section head support adjusts to 85° positive inclination for treatment
- Gas springs assist in the adjustment of head section

### **Table Articulations**









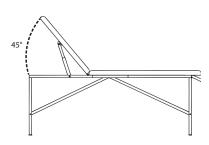


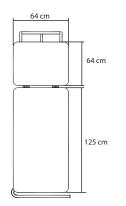


### **Features**

- 2 section fixed table for examination and treatment
- Head section manually adjusts up to a 45° positive inclination
- Solid high-quality fixed table constructed to ensure maximum stability
- Paper roll holder (optional equipment)

### **Table Articulations**





Optional paper roll holder shown

### Ordering Information

Part Number Description

### Colombia Fixed Tables

Colombia 2 Section Fixed

Technical Specifications	
Head Angle Adjustment:	O-45°
Maximum Weight Capacity:	150 kg (330 lbs)
Weight:	31 kg (68 lbs)
Dimensions*:	189 x 64 cm
Shipping Dimensions*:	190 x 65 x 15 cm
Capacity:	150 kg (330 lbs)
Paper Roll Holder for use with 60 cm	paper of a maximum width of
* Dimensions are listed as L x	WxH

Upholstery Color Options	
Beige (x = 01)	Black (x = 08)

## Ordering Information Description **Part Number** A Paper Roll Holder for Galaxy Tables Paper Roll Holder for the 3110GALXYPPRHLDR Galaxy Tables **B** Paper Roll Holders for Montane Tables (B) Paper Roll Holder - Fixed, Gerlach and Examination tables Paper Roll Holder - Standard 371008 High/Low Tables

	shown here)
C Traction Supports	
3711-xx	Traction Supports (2 pack)
D Stabilization Belt	

Paper Roll Holder - High/Low

Tables with Postural Drainage Paper Roll Holder - Universal, Fits in base frame of table (not

E Kaltenborn Wedge	
371308	Kaltenborn Wedge

Stabilization Belt

F Wedge		
3714-xx	(F1) Wedge	
3715-xx	(F2) Wedge	

G Bolster	
3716-xx	(G1) Bolster
3717-xx	(G2) Bolster
3718-xx	(G <sub>3</sub> ) Bolster

3718-xx	(G <sub>3</sub> ) Bolster				
Upholstery Color Options					
Ophoistery Color	Options				
Ecru-Crème (x = 00)	Beige (x = 01)	Blue (x = 02)			
Navy Blue (x = o <sub>3</sub> )	Terra Cotta (x = 04)	Chocolate (x = o5)			
Gray (x = 06)	Graphite Gray (x = 07)	Black (x = 08)			

### Accessories





















- A Paper Roll Holder, Galaxy Tables Holds paper rolls up to 60 cm wide
- **B** Paper Roll Holder, Montane Tables Holds paper rolls up to 60 cm wide
- C Traction Supports Mechanical traction supports
- D Stabilization Belt Available in black, this stabilization belt attaches to side brackets (available on most models)
- **E** Kaltenborn Wedge For use by professionals trained in manual mobilization techniques.
- F1 & F2 Wedge Wedges and Bolsters are used to reinforce the correct positioning of the patient during treatment.

G1, G2 & G3 Bolster

### DJO GLOBAL

#### AUSTRALIA:

**T:** +1300 66 77 30

E: customerservice.au@DIOglobal.com

#### BENELUX:

**T:** Belgium 0800 18 246 **T:** Netherlands 0800 0229442

E: banduy orders@DIOglobal con

#### CANADA

**T:** +1 1866 866 5031 **F:** +1 1866 866 5032

E: canada.orders@DJOglobal.com

#### CHINA:

**T:** (8621) 6031 9989 **F:** (8621) 6031 9709

E: information china@DJOglobal.com

## DENMARK, FINLAND,

**T:** Sweden 040 39 40 00

**F:** Finland 0800 114 582

**T:** Denmark +46 40 39 40 00

#### RANCE:

T: +33 (0)5 59 52 86 90
F: +33 (0)5 59 52 86 91

### GERMANY:

**T:** +49 761 4566 01 **F:** +49 761 456655 01

#### ITALV.

**T:** +39 02 484 63386 **F:** +39 02 484 09217 **E:** vendite@DJOglobal.com

#### INDIA

T: +91 44 66915127

**E:** customercare.india@DJOglobal.com

### SOUTH AFRICA:

**T:** +27 (0) 87 3102480 **F:** +27 (0) 86 6098891

**E:** chattanooga.saf@DJOglobal.com

#### SPAIN:

T: +34 934 803 202 F: +34 934 733 667

#### SWITZERI AND:

**F:** +41 (0) 21 695 2360 **F:** +41 (0) 21 695 2361 **E:** info@compex.ch

### UK & IRELAND:

**T:** +44 (0)1483 459 659 **F:** +44 (0)1483 459 470 **E:** ukorders@DJOglobal.com

### UNITED STATES:

**T:** +1 800 336 6569 **F:** +1 800 936 6569

E: customercare@DJOglobal.com

## DJO GLOBAL, EXPORT CENTRES

### ASIA-DACIFIC

DJO Asia-Pacific Limited Unit 1905, 19/F, Tower II Grand Central Plaza 138 Shatin Rural Committee

HONG KONG **T:** +852 3105 2237 **F:** +852 3105 1444

**E:** info.asia@DJOglobal.com

### EUROPE, MIDDLE EAST & AFRICA:

DJO Benelux
Welvaartstraat 8
2200 Herentals
BELGIUM
T: +32 (0) 14248350
F: +32 (0) 14248358

### LATIN AMERICA:

DJO Global, Inc 1430 Decision Street Vista

U.S.A. **T:** 1800 336 6569

E: info.latam@DIOglobal.com

